# CATCHING MALWARE EN MASSE: DNS AND IP STYLE

Dhia Mahjoub (@DhiaLite) dhia@opendns.com Thibault Reuille (@ThibaultReuille) thibault@opendns.com Andree Toonk (@atoonk) andree@opendns.com

#### Abstract

The Internet is constantly growing, providing a myriad of new services, both legitimate and malicious. Criminals take advantage of the scalable, distributed, and rather easily accessible naming, hosting and routing infrastructures of the Internet. As a result, the battle against malware is raging on multiple fronts: the endpoint, the network perimeter, and the application layer. The need for innovative measures to gain ground against the enemy has never been greater.

In this paper, we present novel strategies to catch malware at the DNS and IP level, as well as our unique 3D visualization engine. We will describe the detection systems we built, and share several successful war stories about hunting down malware domains and associated rogue IP space.

At the DNS level, we describe efficient methods for tracking fast flux botnets and describe a study we carried for several months of the Zeus fast flux proxy network. At the IP level, classical reputation methods assign "maliciousness" scores to IPs, BGP prefixes, or ASNs by merely counting domains and IPs. Our system takes an unconventional approach that combines two opposite, yet complementary views and leads to more effective predictive detections.

On one hand, we abstract away from the ASN view. We build the AS graph and investigate its topology to uncover hotspots of malicious or suspicious activities and monitor our DNS traffic for new domains hosted on these malicious IP ranges. We will also describe a unique method of identifying seemingly autonomous networks that are actually operated by one organization, which helps further identify potentially malicious areas of the Internet. On the other hand, we examine a granularity finer than the BGP prefix. For this, we zero in on IP ranges re-allocated or re-assigned to bad customers within large prefixes to host Exploit kit domains, browlock, and other attack types.

We will present various techniques we devised to efficiently discover suspicious reserved ranges and sweep en masse for candidate suspicious IPs. Our system provides actionable intelligence and preemptively detects and blocks malicious IP infrastructures prior to, or immediately after some of them are used to wage malware campaigns, therefore decisively closing the detection gap.

The discussion of these detection systems and "war stories" wouldn't be complete without a visualization engine that adequately displays the use cases and offers a graph navigation and investigation tool. Therefore, in this paper, we will also discuss our own 3D visualization engine, demonstrating the full process which transforms raw data into stunning 3D visuals. We will also present different techniques used to build and render large graph datasets: Force Directed algorithms accelerated on the GPU using OpenCL, 3D rendering and navigation using OpenGL ES, and GLSL Shaders.

#### Part 1: Catching Malware DNS-style

In today's cybercrime world, bad actors strive to keep their operations (spam, phishing, malware distribution, botnets, etc.) online at all times, and for that the hosting network infrastructure plays a crucial role. The domain name system (DNS) and IP hosting infrastructures are the foundations of the Internet, and they are equally used for legitimate and criminal activities alike.

#### Botnets as proxy networks

Botnets constitute a notable hosting and attack delivery infrastructure. As it is composed of a large collection of compromised machines that receive instructions from a command & control server, a botnet can be quite versatile. The bots can perform numerous malicious activities on demand, and therefore represent an all-purpose weapon for criminals.

A prominent use of botnets is as proxy networks to shield the identity and location of malware CnCs during the communication between an infected host and the CnC. In this case, the proxy network can take the form of a fast flux service network [1]. Fast-flux service networks take advantage of DNS to redirect C&C connection attempts to a set of proxy nodes that are constantly shifting. These proxy nodes serve as intermediaries to relay information between infected hosts and the C&C component. A fast-flux service network is created by setting up a selection of domains to resolve to the IP addresses of a subset of available proxy nodes (bots). These IP addresses are then frequently changed to the IP addresses of new proxy nodes which is known as IP fluxing. This way, the proxy network provides an extra layer of evasion and protection for the actual malware CnCs. The communication between the infected hosts always goes through the fast flux proxy network to reach the malware backend CnCs.

In general, botnet-based proxy networks can be used to serve malware pushed from CnCs down to newly infected hosts via Exploit kit attacks or spam attachments, or to push new payloads to already infected hosts, or to forward communication from infected clients to backend CnCs like in the case of Kelihos (fast flux botnet with TTL=0) and Zbot (fast flux botnet with a TTL=150). In this part, we will discuss a several months study we conducted on the Zbot proxy network. This network consists of a few tens of thousands of infected machines and has hosted over a thousand CnC domains. It has hosted CnCs for various malware families: Zeus variants, Asprox, and most recently the new Zeus GameOver variant.

#### Zeus Crimeware

The Zeus Crimeware kit is one of the most advanced toolkits used to generate effective and versatile malware payloads that facilitate criminal activities. The kit consists of the following main components: a control panel, config files (which hold the URLs for drop zones, extra payload, extra configs, and target websites of web injects), binary files, and a builder. The crimeware's main goals are to steal financial data such as online bank account and credit card information, steal sensitive credentials, and perform web injects to hijack the victims' sessions on websites of interest to the criminals (e.g. online banking websites).

#### Zeus CnCs

Zeus command and control domains can be hosted on different platforms: compromised sites, fast flux botnets, or bulletproof or free hosting providers [3]. Additionally, Zeus CnC domains can be used for three types of purposes: they can serve configuration files, binary files, or serve as drop zones.

In this study, we focus on the fast flux botnet that hosts Zeus CnC domains and which we call the "zbot proxy network". This proxy network hosts fast flux domains with a characteristic TTL of 150 seconds and is constituted of a few thousand infected machines. We use two methods to detect the fast flux domains hosted on this network: periodic Hadoop Pig jobs, and IP harvesting combined with filtering heuristics applied on our streaming authoritative DNS traffic.

For the first method, we run a periodic Pig job on our authoritative logs stored on HDFS where we retrieve domains with a TTL<=150. We filter out unwanted domains such as spam or legitimate domains, then build the bipartite graph of domains-IPs, and take the largest connected component. This heuristic extracts the zbot fast flux domains along with their resolving IPs from the portion of logs we processed. The IPs are appended to the pool of zbot IPs that is also used in the second method.

For the second method, we incrementally build the list of confirmed zbot fast flux domains, continuously resolve them, and append the IPs to the pool of zbot IPs. At the same time, we tap into our streaming authoritative DNS traffic and extract any domain whose IP or name server IP is in the zbot IP pool.

The combination of these two methods allows us to catch the bulk of new zbot fast flux domains that we see in our traffic. Using the authoritative DNS stream is faster than a DNSDB stored on Hadoop, as the traffic is coming live from a selection of our resolvers at a rate of hundreds to thousands of entries per second. A typical entry looks like: ASN, domain, 2LD, IP, NS IP, timestamp, TTL, type.

#### Zbot proxy network usage

We recorded different uses of the fast flux domains riding on the zbot proxy network. One recorded use is as Zeus CnCs after infection via Magnitude EK. A second recorded use is as Kuluoz CnCs post-infection by different Exploit kits. In this case, various Exploit kits or malicious attachments lead to the dropping of the Kuluoz/Dofoil malware. The infected host becomes part of the Asprox botnet and phones to one or several of the fast flux domains.

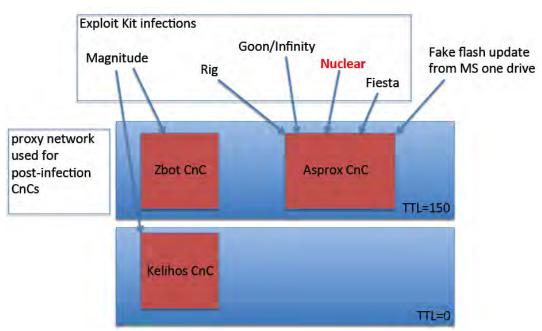


Figure 1. Infection vectors followed by beaconing to fast flux proxy networks.

In the figure above, we show the different documented scenarios of Exploit kit attacks or malicious attachments leading to beaconing to generic zbot CnCs, Asprox CnCs, or Kelihos CnCs. These scenarios are differentiated with ET signatures. There are two main infection vectors: Exploit kit attacks via drive-by downloads or spam emails with embedded links leading to malware, or the malware dropper coming as attachment (fake Flash update) [4].

#### **HTTP Traffic URL Patterns**

Following the detection of the fast flux CnC domains using our described methods, we investigate the HTTP traffic directed to these domains by temporarily sinkholing them and checking VirusTotal and Zeustracker.abuse.ch databases. We notice that these domains are very versatile. Various malware families use them as CnCs: Zeus and three of its variants (Citadel, KINS, ICE IX) as well as Asprox and some other downloaders. They also served to host phishing sites and we recorded domains hosting Pony panels. This confirms the nature of the zbot fast flux botnet as a "service network" utilized for various purposes depending on clients' needs. In the sections below, we show the detailed url patterns for the different categories of usage of the CnC domains.

#### Zeus CnC traffic

A Zeus CnC can serve 3 types of URLs: Config, Binary, or drop zone [3]. In the Table below, we show examples of Zeus CnC URLs that were recorded in traffic.

CnC domain	Url path	Url type
azg.su	/coivze7aip/modules/update.bin	ConfigURL
	/coivze7aip/cde.php	BinaryURL
	/coivze7aip/cde.php	DropZone
browsecheck.com	/rest/main.bin	ConfigURL
	/manage/webstat.php	DropZone
despww.su	/3836bkuta3/modules/zte.bin	ConfigURL
	/3836bkuta3/asdf.php	DropZone
dvs.qstatic.net	/img/pixel.jpg	ConfigURL
	/img/mnn2.exe	BinaryURL
	/img/rotator.php	DropZone
googleupd.com	/api/main.bin	ConfigURL
reportonh.com	/api/main.bin	ConfigURL
	/pack32/sysconf.exe	BinaryURL
	/manage/webstat.php	DropZone
seorubl.in	/forum/popap1.jpg	ConfigURL
	/forum/explorer.exe	BinaryURL
	/forum/index.php/gate.php	DropZone
servmill.com	/manage/mailo.php	DropZone
systemork.com	/api/main.bin	ConfigURL
sytemnr.com	/api/main.bin	ConfigURL
	/pack32/sysconf.exe	BinaryURL
	/manage/webstat.php	DropZone
vasilyaalibaba.com	/images/up.jpg	ConfigURL
veloinsurances.com	/images/logo_sav.jpg	ConfigURL
vhsonline.net	/pix.jpg	ConfigURL
vozmusa.biz	/healer/file.php	ConfigURL
	/healer/gate.php	DropZone

Table 1. Sample Fast flux CnC domains used by Zeus and associated URL patterns.

# Citadel CnC traffic

Table 2. Sar	nple Fast flux CnC domains used by Citadel and associated URL	patterns.
CnC domain	Url path	Url type
alremi.ru	/images/images/amidstplenty/therexone/ledatic/file.php	ConfigURL
	/images/images/amidstplenty/therexone/ledatic/e75.php	DropZone
anafis.ru	/images/kenn/eddy/file.php	ConfigURL
astrophiscinam.com	/flashcheck/file.php	ConfigURL
barakos.ru	/images/images/amidstplenty/therexone/ledaticmn/file.php	ConfigURL
	/images/images/amidstplenty/therexone/ledaticmn/e75.php	DropZone
emonn.ru	/images/file.php	ConfigURL
	/images/mon.php	DropZone
etot.su	/lifeisgood/IcoqW4all.php	DropZone
hotbird.su	/newadmin/file.php	ConfigURL
kaneaccess.ru	/images/images/amidstplenty/therexone/ledatic/file.php	ConfigURL
	/images/images/amidstplenty/therexone/ledatic/e75.php	DropZone
lundu.ru	/tri4ngl3z/0v0x0/file.php	ConfigURL
m9a.ru	/images/images/amidstplenty/therexone/ledatic/file.php	ConfigURL
	/images/images/amidstplenty/therexone/ledatic/e75.php	DropZone
p7x.ru	/CyberCartel1/file.php	ConfigURL
	/CyberCartel1/gate.php	DropZone
panag.ru	/syst3mz/min-us/file.php	ConfigURL
-	/syst3mz/min-us/x!!x.php	DropZone
skinflexpro.eu	/treatment/53663675/wp-config.php	ConfigURL
	/treatment/53663675/wp-comments-post.php	DropZone
verlo.ru	/syst3mz/min-us/file.php	ConfigURL
	/syst3mz/min-us/x!!x.php	DropZone
volkojpanula.pw	/laguna/tein-industry/wp-signup.php	ConfigURL
	/laguna/tein-industry/wp-login.php	DropZone
workflowhardware.com	/flashcheck/file.php	ConfigURL
yaler.ru	/tim3r/sw33t/file.php	ConfigURL

# Table 2. Sample Fast flux CnC domains used by Citadel and associated URL pattern

# KINS and ICE IX CnC traffic

Table 3 Sample Fast flux CnC domains used by	V KINS ans ICE IX and associated URL patterns.
Table 5. Sample Last hux one domains used by	

CnC domain	Url path	Url type	
construction89.ru	/spirit.jpg	ConfigURL	
	/qw.exe	BinaryURL	
	/var/czen.php	DropZone	
francejustel.ru	/mail/hi.jpg	ConfigURL	
newromentthere.ru	/123.jpg	ConfigURL	
	/g.exe	BinaryURL	
	/img/pic.php	DropZone	
orbitmanes.ru	/sprit.jpg	ConfigURL	
	/01.exe	BinaryURL	
	/var/hy.php	DropZone	
reznormakro.su	/winconf/kernl.bin	ConfigURL	
	/manage/webstat.php	DropZone	

## Phishing traffic

	Table 4. Sample Fast flux domains for phishing sites and associated URL patterns.
Domain	Known Url path
amazon.de.k unde-	/kunden_security/MDUuMjguMTQ%3D/4161/gp/newLogin/B007HCCOD0?charset.set=UTF&IP.hilfe =ID00320070.uberpruf28476660/
secure.com	
httpsj.org	/ap/deutschland/kunde /favicon.ico
httpss.biz	/sicherlich/deu/kunde

#### Asprox CnC traffic

The zbot fastflux domains are also used as CnCs for the Asprox botnet. After a machine is infected via Exploit kit attacks or malicious spam attachments (Figure 1), it performs multiple Asprox type callbacks to a selection of the fast flux domains then follows with clickfraud traffic. In the Table below, we show sample domains used as CnCs (some are live at the moment of this writing), the associated HTTP methods and URL patterns and the Emerging Threats alerts they trigger.

ET alert	Domain	HTTP method
ET TROJAN W32/Asprox.ClickFraudBot CnC Beacon	defie-guret.su harm-causer.com joye-luck.com joye-luck.su molinaderrec.com pg-free.com vision-vaper.su	GET /b/eve/
	bang-power.su cherry-white.com defie-guret.su grade-well.com harm-causer.com joye-luck.com joye-luck.su molinaderrec.com oak-cured.com original-lot.com pg-free.com valoherusn.su vision-vaper.su	GET /b/letr/
	biobetic-new.com carbiginer.com carbon-flx.su come-passere.com dialog-pow.com gummiringes.com head-pcs.com history-later.su	GET /b/shoe/

Table 5. Sample Fast flux CnC domains used by Asprox and associated URL patterns and ET alerts.

	lare-funer.com mitger-qaser.com mix-juert.com older-hiuwm.com preluner-ter.com unuse-bubler.com valoherusn.com zemmes-gimbl.com	
ET TROJAN W32/Asprox.ClickFraudBot POST CnC Beacon	apple-greens.com bang-power.su cherry-white.com defie-guret.su futere-poss.com garanering.su grade-well.com harm-causer.com hefu-juder.com innovation-citys.com jogurt-jetr.com joye-luck.com joye-luck.su juice-from.com molinaderrec.com nanoteches.com oak-cured.com on-bend.com original-lot.com pg-free.com ray-green.ru shark-yope.su supra-onfert.com taiborucheng.com terminus-hls.su trendf-news.ru tundra-red.com valoherusn.su vaping-qasdir.su vision-vaper.su	POST /b/opt/
	apple-greens.com cherry-white.com defie-guret.su garanering.su grade-well.com harm-causer.com joye-luck.com joye-luck.su molinaderrec.com oak-cured.com original-lot.com pg-free.com	POST /b/req/

supra-onfert.com taiborucheng.com valoherusn.su vision-vaper.su	
vision-vaper.su	

Notice that in the case of the URL patterns: /b/eve/, /b/letr/, /b/opt/ and /b/req/, they are followed by a 12 2-byte hexadecimal string. For example:

http://vision-vaper.su/b/eve/1f40f89ea1eebf47748490eb http://grade-well.com/b/letr/7165F757DAA94FE2CD116CC4 http://hefu-juder.com/b/opt/17D2BCDADA720FE35C6F00F1 http://joye-luck.com/b/req/648EEF9F6EDBDEE2E5E7F800

#### Other traffic patterns

We list observed URL patterns used for other purposes:

Beaconing and announcing version, make, OS GET /1/?uid=17428742&ver=1.14&mk=bb3b62&os=WinXP&rs=adm&c=1&rq=0 with several occurring OS versions: os=S2000 os=Win07 os=Win7 os=Win7P os=Win8

Getting binaries and configs azg.su, GET /coivze7aip/modules/bot.exe tundra-tennes.com, GET /infodata/soft32.dll tundra-tennes.com, GET /info-data/soft32.dll bee-pass.com, GET /info/soft32.dll

quarante-ml.com, GET /nivoslider/jquery/ quarante-ml.com, GET /nivoslider98.45/ajax/ quarante-ml.com, GET /nivoslider98.45/jquery/ tundra-tennes.com, GET /nivoslider/ajax/

#### Pony panel hosted on zbot proxy network

While investigating the zbot fast flux domains, we came across one that was hosting a panel for the Pony malware (botnet). As Figure 2 shows, the panel was hosted on the domain marmedladkos.com:

# Index of /



Apache/2.2.22 (Debian) Server at marmedladkos.com Port 80

Figure 2. Pony panel on marmedladkos.com.

Pony 1.9 was leaked in late 2012 to Trojan Forge. The malware is an infostealer identified by AV vendors as Win32/Fareit. It consists of a botnet controller via a panel, has features for user management, logging and statistics via a database.

Purpose and Objectives :
-Collect FTP / HTTP passwords from 95 + popular FTP-client and Web-browsers from infected computers.
-Collect email passwords (POP3, IMAP, SMTP).
-Collect certificates of executable files and drivers.
Collect-RDP (Remote Desktop Connection) passwords.
-Invisible to the user.
-The minimum amount of work and time of processing on an infected computer.
Gathering passwords from your computer and send them to the gate.
orks on all versions of Windows, from Windows 98 to Windows 8 (including Windows Server) - x86 and x64.
Implemented instantaneous decoding saved passwords for the following programs :

Builder coded in Delphi XE2, plugs coded in ASM ( 32 KB compressed).

Download : Pony 1.9.rar (panel + + builder stub Source)

Figure 3. Pony features as advertised on Forums.

File Name Pony.exe File Size: 34816 File MD5: 0ca0aa324446ffada395d644d9bfbe48 File SHA1: 3c8eaoccbb10390c164bc2abo0370e145a3d53be Check Time: 2012-12-23 13:38:30 RESULTS: 16 / 35 AVG Free - Virus found Win32/Heur ArcaVir - Clean Avast 5 - Win32: Agent-AOOD [Trj] AntiVir (Avira) - TR/Crypt XPACK.Gen3 BitDefender - Gen: Variant.Kazy.61489 VirusBuster - Clean Clam - Clean COMODO - Clean Dr.Web - Trojan.PWS.Stealer.1724 eTrust-Vet - Clean F-PROT - Clean F-Secure - Gen: Variant Kazy.61489 G Data - Gen: Variant.Kazy.61489, Win32: Agent-AOOD [Trj] IKARUS - Trojan-PWS.Win32.Fareit Kaspersky - HEUR: Trojan.Wing2.Generic McAfee - Clean MS Essentials - Clean ESET NOD32 - Trojan.Win32/PSW.Fareit.A Norman - Clean Norton - Downloader. Ponik Panda - Malware A-Squared - Trojan-PWS.Wingz.Fareit! IK Quick Heal - Clean Solo - Clean Sophos - Clean Trend Micro - BKDR\_PONY.SM VBA32 - Clean Vexira - Clean

Figure 4. Detection of Pony by AV vendors as advertised in Forums.

The Pony payload is commonly delivered via Exploit kit attacks or attachments in spam emails. In the table below, we show a few folders on the panel site and their functionality. It is notable that the character set cp1251 characteristic of Cyrillic scripts is used everywhere on the site and in config.php, the variable date\_default\_timezone\_set is set to ('Europe/Moscow') which would be an indication about the origin country of the authors or users of the panel.

Path on site	Function	
p/Panel.zip	controlling php scripts	
p/includes/design/images/modules/*	images for each zeus plugin supported/tracked (Figure ww)	
p/includes/password_modules.php	contains array with all software it tries to steal credentials for (Figure ee)	
p/includes/database.php	contains db schema and accessors	

Table 6. Folders on panel site and functionalities.

1.00	Name	Date Modified	Size	Kind	
0	module_3dftp.png	Feb 15, 2014 4:23 AM	214 bytes	Portabimage	
1	module_32bitftp.png	Feb 15, 2014 4:23 AM	220 bytes	Portabimage	
	module_aceftp.png	Feb 15, 2014 4:23 AM	373 bytes	PortabImage	
53	module_alftp.png	Feb 15, 2014 4:23 AM	378 bytes	Portabimage	
153	module_becky.png	Feb 15, 2014 4:23 AM	181 bytes	Portabimage	
X	module_bitkinex.png	Feb 15, 2014 4:23 AM	532 bytes	Portabimage	
	module_blazeftp.png	Feb 15, 2014 4:23 AM	350 bytes	Portabimage	
	module_bromium.png	Feb 15, 2014 4:23 AM	715 bytes	Portabimage	
-	module_bulletproof.png	Feb 15, 2014 4:23 AM	494 bytes	Portabimage	
100	module_cert.png	Feb 15, 2014 4:23 AM	583 bytes	Portabimage	
	module_chrome.png	Feb 15, 2014 4:23 AM	643 bytes	Portabimage	
	module_chromeplus.png	Feb 15, 2014 4:23 AM	618 bytes	Portabimage	
18	module_chromium.png	Feb 15, 2014 4:23 AM	613 bytes	Portabimage	
0	module_classicftp.png	Feb 15, 2014 4:23 AM	335 bytes	Portabimage	
	module_coffeecupftp.png	Feb 15, 2014 4:23 AM	177 bytes	Portabimage	
	module_comododragon.png	Feb 15, 2014 4:23 AM	801 bytes	Portabimage	
45	module_coolnovo.png	Feb 15, 2014 4:23 AM	618 bytes	Portabimage	
0	module_coreftp.png	Feb 15, 2014 4:23 AM	171 bytes	Portabimage	
	module_cuteftp.png	Feb 15, 2014 4:23 AM	290 bytes	Portabimage	
	module_cyberduck.png	Feb 15, 2014 4:23 AM	546 bytes	Portabimage	
	module_deluxeftp.png	Feb 15, 2014 4:23 AM	215 bytes	Portabimage	
0	module_dopus.png	Feb 15, 2014 4:23 AM	744 bytes	Portabimage	
	module_dreamweaver.png	Feb 15, 2014 4:23 AM	556 bytes	Portabimage	
	module_easyftp.png	Feb 15, 2014 4:23 AM	812 bytes	Portabimage	
	module_epic.png	Feb 15, 2014 4:23 AM	733 bytes	Portabimage	
	module_expandrive.png	Feb 15, 2014 4:23 AM	619 bytes	Portabimage	
	module_far.png	Feb 15, 2014 4:23 AM	144 bytes	Portabimage	
	module_ffftp.png	Feb 15, 2014 4:23 AM	285 bytes	Portabimage	
-	4.4 44 44				

Figure 5. Images for supported plugins.



Figure 6. List of applications stored in the Panel db of which Pony steals the passwords.

0.0	database.php	
database.php No Selection	6	
php</td <td></td> <td></td>		
<pre>define('CLOG_SOURCE_GATE', 'gate'); define('CLOG_SOURCE_CATE', 'report' define('CLOG_SOURCE_LOGIN, 'login'); define('CPONY_FTP_TABLE', 'pony_ftp') define('CPONY_FTP_TABLE', 'pony_dtp'); define('CPONY_BOPAT_DATA_TABLE', 'pony_dtp'); define('CPONY_DOM_IN_TABLE', 'pony_dtp'); define('CPONY_USER_TABLE', 'pony_user define('CPONY_USER_TABLE', 'pony_user define('CPONY_USER_TABLE', 'pony_user define('CPONY_EMAIL_TABLE', 'pony_user</pre>	); port'); ong_report_data'); omain'); r'); r'); t');	
class pony_db		
<pre>{     public Sdb_link;     protected Sdatabase;     public Sstate;     public Sprivileges;     public Sauth_cookie;     public Suser_id;     public Slogin; </pre>		
functionconstruct()		
<pre>{     Sthis-&gt;state = true;     Sthis-&gt;db_link = null;     Sthis-&gt;privileges = ''; }</pre>		
function connect(Shost, Suser, Sp	pass)	
{ // establish the connection		
	ct(Shost, Suser, Spass, true);	
if (!Sthis->db_link)		
<pre>Sthis-&gt;state = false;</pre>		
} return false;		
return true;		
function select_db(\$database)		
if (!Sthis->state) return false;		
	t_db(\$database, \$this->db_link);	
if (!Sselect_result)	and the state of t	
	HARV CONTINUES IN THE PATABAGE IS NOT EVISTS BE CHARACTER SET	CALL ATT

Furthermore, we searched on Google for certain strings from the Pony panel website and we found several more sites with open panels with some sites hosting other malware payload. One Example of such site is shown in the figure below:



Figure 8. Open panel with malware payload.

The file DC.exe is an Andromeda malware sample as the below VT report shows:

SHA258: 431odc5df000	~		
File name: acdgei.exe			
Detection ratio: 29 / 48	🕒 0 💮 0		
Analysis date: 2014-03-15 1			
III Analysia Q, File datal. 0	Additional information 🕜 Communits 🗿 😳 Value		
Antivirus	Result	Update	
ava.	Agentil ASLA	20140314	
Ad-Awara	Gen Variant Kazy 188707	20140315	
ignitum	Backdoor.Androm1/7/FIrDK2mk	20140313	
AntiVir	TR/Kazy.188707	20140315	
wast	MSIL:Agent-AME [Tr]	20140315	
Baidu-International	Backdoor, Win32 Androm AJ	20140315	
BitDefender	Gen:Variant.Kazy.188707	20140315	
Comodo	UnclassifiedMalware	20140315	
ESET-NDD32	a variant of MSIL/Kryptic KP	20140315	
Emsisoft	Gion;Variant.Barys.26071 (B)	20140315	
-Secure	Gen:Variant, Kazy, 188707	20140315	
ortinet	MSIL/Kryptik.KP	20140315	
Data	Gen:Variant.Kazy.188707	20140315	

Figure 9. VirusTotal's detection results of the sample discovered on the panel site.

In the table below, we show some of the open Pony panels we discovered from the initial one. These are not hosted on the zbot fast flux domains though.

able 7. Additional discovered panels.	
· · · · · · · · · · · · · · · · · · ·	

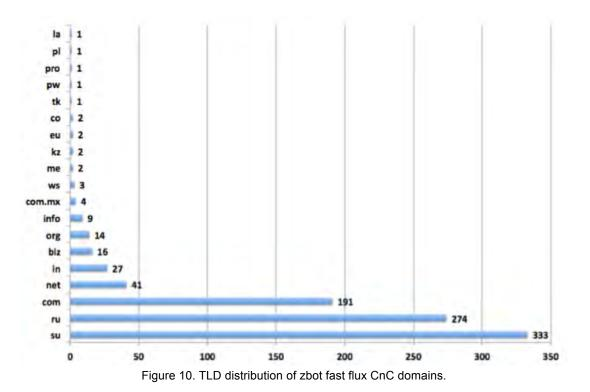
٦

Г

Open Panels
epvpcash.net16.net/Panel/temp/
hgfhgfhgfhfg.net/pony/temp/
http://pantamati.com/dream/Panel/temp/
http://pantamati.com/wall/Panel/temp/
mastermetr.ru/steal/Panel/temp/
microsoft.blg.lt/q/temp/
santeol.su/p/temp/
terra-araucania.cl/pooo/temp/
thinswares.com/panel/temp/
www.broomeron.com/pn2/temp/
www.kimclo.com/cli/temp/
www.sumdfase2.net/adm/temp/
www.tripplem2.com/images/money/temp/

## Top Level Domain distribution of the zbot fast flux domains

In the Figure below, we show the TLD distribution of a 900+ sample of zbot fast flux CnC domains. It is clear that .su and .ru are the most abused ccTLDs followed by the generic .com, .net.



14

# Proxy network country distribution

We take a sample of 170,000+ IPs of the zbot proxy network and show in the figures below the top hosting countries. We see a high presence of infected machines acting as hosting bots in Russia, Ukraine and Turkey.

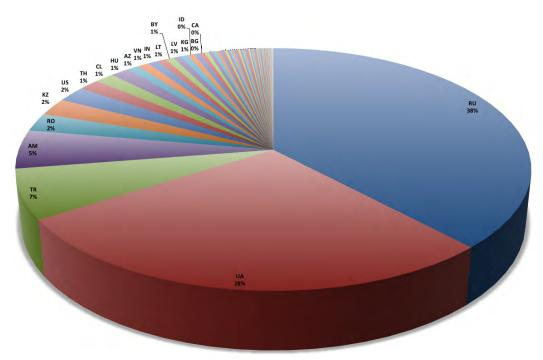


Figure 11. Top hosting countries of zbot proxy network IPs.



Figure 12. Country distribution of zbot proxy network IPs on world map.

#### Country distribution of clients beaconing to CnCs

We collected the client IPs that looked up the fast flux CnC domains for a period of 24 hours. The figure below shows the country distribution. A high volume of lookups comes from the US, which can be caused by targeted US victims.

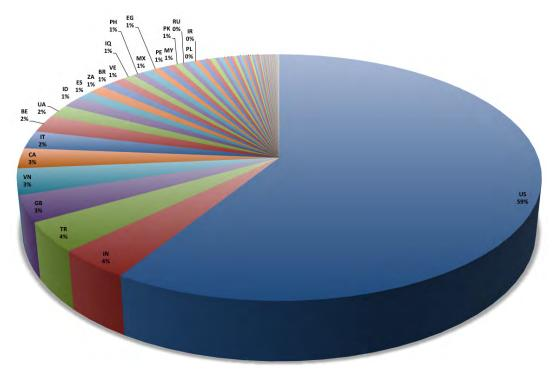


Figure 13. Top countries of client IPs looking up zbot fast flux domains for 24 hours.

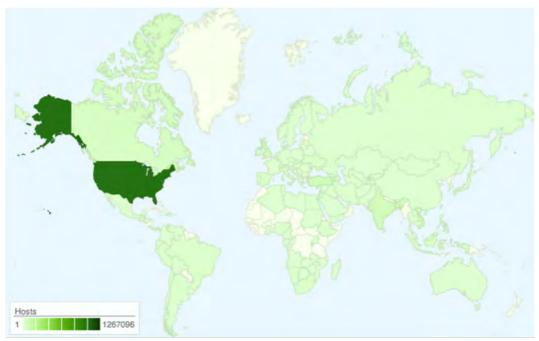


Figure 14. Country distribution of client IPs looking up zbot fast flux domains.

#### CnC domains and related malware samples

We took a sample of 337 fast flux domains hosted on the zbot proxy network and identified 208 different samples (unique sha256) that have communicated with the CnCs. The notable top observed samples communicating with the CnC domains are: Trojan[Spy]/Win32.Zbot TrojanDownloader:Win32/Upatre

Notice that Upatre has served as a downloader for Zeus GameOver and has been recorded as being sent as attachment in spam emails delivered by the Cutwail botnet.

#### Part 2: Catching Malware IP-style

Classical reputation systems used for network-level threat detection assign scores to IPs, BGP prefixes and ASNs based on counting the volume of hosted malicious domains or IPs. In this study, our goal is to assess malicious IP ranges in certain ASNs from a new perspective. We look beyond the simple counting of the number of bad domains and IPs hosted on prefixes of an ASN, by exploring the topology of the AS graph, and looking at a smaller granularity than the BGP prefix (sub-allocated ranges within BGP prefixes). We will also present a unique approach for finding similar prefixes and autonomous systems that are related to the network hosting malicious software. This will help identify more networks and hosts that are already high risk or will be in the near future.

Previous research has been conducted on exploring malicious ASNs. For example, in [5], B. Stone-Gross et al. assign scores to rogue ASNs based on the amount of events involving hosts engaged in phishing, spamming, hosting drive-by download malware, or botnet traffic. In [6] and [7], the authors use visualization to track security incidents and malware events drawn from blacklist databases, and [8] explores ASNs providing transit for malware ASNs.

#### ASN GRAPH

An Autonomous System Number (ASN) identifies every globally routable network on the Internet. An Autonomous System (AS) represents a collection of IPv4 and IPv6 network prefixes administered by the same entity and sharing a common routing policy. In practice, an AS announces the prefixes under its authority or on behalf of their customers to its upstream providers and peer ASNs. The routers that receive these updates will use them to update their routing tables, which are used to make routing decisions. Depending on their policy will propagate the announcement to their peers and providers.

The BGP table is the accumulation of all announced prefixes with their reachability information (AS paths). An AS path is a sequence of ASNs through which an announced prefix can be reached [9]. The BGP table is not only important for packet forwarding and loop detection on every Internet router, it is also very useful to study the evolution of the Internet from a topology and security threat perspective. For that, we need to build an AS graph which represents the interconnections between peering ASNs.

In this study, we built an AS graph using publicly available data sources. Our primary source is the RouteViews data from University of Oregon [10], which provides a global BGP data by collecting BGP, updates and dumps from hundreds of Autonomous Systems worldwide. For our measurements we augmented our dataset with BGP data from all the routers we operate in the OpenDNS global network of 23 data centers.

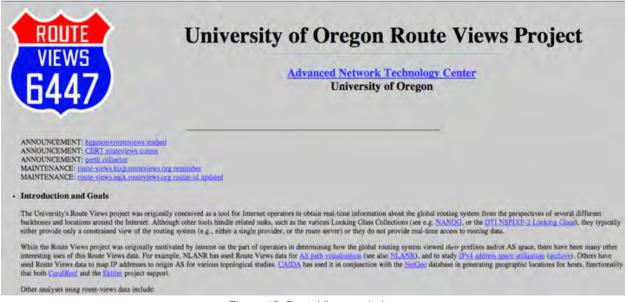


Figure 15. RouteViews website.

Other valuable data sources that are useful for studying the IP, BGP prefix and ASN landscapes are the CIDR report [11] and Hurricane Electric Internet Services website [12].

#### **BUILDING THE ASN GRAPH**

The BGP data is collected in MRT format as described in rfc6396. An example MRT entry in text format looks like this:

TABLE\_DUMP2|1392422403|B|96.4.0.55|11686|67.215.94.0/24|11686 4436 2914 36692|IGP|96.4.0.55|0|0||NAG||

We mark the fields that are of interest to us in red. In this entry, 67.215.94.0/24 is an example network prefix, and 11686 4436 2914 36692 is the associated AS path. The ASN that appears at the end of the AS is the origin ASN of the prefix. In this case AS 36692 is originating the prefix, the origin AS is typically the owner of the prefix or announcing it on behalf of their customer.

The AS path reveals how the most right AS reaches the prefix announced by the most left, the origin, AS. In this example it shows that AS 11686 relies on AS 4436, who then relies on 2914 to reach 36692. Not only does the AS path reveal useful topology information, it can also be used to determine business relationship between each of the ASNs. For example in this case it's likely that 36692 (OpenDNS) is a customer of 2914 (NTT America).

As described above, we will use the AS path data to build a directed graph, where an ASN is denoted by a node and there is a directed edge between an ASN and every one of its upstream ASNs. For example, in the BGP table entry above, 36692 is the origin ASN for 67.215.94.0/24, and 2914 is an upstream ASN of 36692 (the last ASN before reaching the origin ASN when packets are traveling towards an IP in the origin ASN), therefore that entry can be graphically represented as follows:

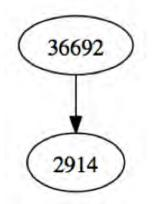


Figure 16. Graph representation of an entry of the BGP table.

An alternative method to build the AS graph is to use the entire AS path on every prefix entry of the BGP table. In this case, from the example above, we can build the following edges in the graph: **36692->2914**, **2914->4436**, **4436-**>**11686**. The AS graph is built by parsing the BGP table line by line. Since many ASNs announce more than one prefix and we have data from hundreds of viewpoints on the Internet, this provides us with hundreds of paths to a single Origin AS. By assigning weights to each edge we can predict the usage of edge.

In the directed AS graph, an AS node can have incoming and/or outgoing edges. The outgoing edges point to upstream ASNs and incoming edges originate from downstream ASNs. Below, we define a few terms describing the AS graph nodes from a directed graph topological perspective [13].

A *source ASN* is an ASN that has only outgoing edges and no incoming edges, i.e. the ASN has only upstream ASNs that it relies upon for connectivity and for propagating its prefix announcements. A *leaf ASN* is a special case where an ASN has a single outgoing edge and no incoming edge. This is often described as *"stub"* ASN in the BGP routing terminology.

We define a set of ASNs that are *source* ASNs (or *leaves*) and who share the same parent(s) (upstream ASNs) as *sibling ASNs*. For clarity, we will use the more intuitive term "*peripheral*" ASNs to denote *source* ASNs for the remainder of this paper.

The BGP table/ASN graph is a dynamic entity and always changing as new prefixes are announced, old prefixes are withdrawn, new ASNs are introduced and start advertising prefixes, while others cease to exist and withdraw all their prefixes. Most common changes are probably new AS relations, new peers or previously unseen relations.

This dynamic state can be the result of multiple factors: intentional technical and business decisions, human errors, hardware faults, route hijacking, etc. By parsing the entries of the BGP table, we can extract two types of useful data: the upstream and downstream ASNs of every ASN, and IP to ASN maps (via prefix to ASN mapping). For this, we can load the prefix and the origin ASN data into a radix tree. With the radix tree, (given an IP as input) we can quickly find the best matching prefix, and consequently, matching ASN.

Alternatives are to use services like BGPmon.net (e.g whois -h whois.bgpmon.net 8.8.8.8), Team Cymru IP to ASN mapping [14], GeolPASNum.dat from maxmind [15], or <u>http://ipinfo.io/</u> (e.g. curl ipinfo.io/8.8.8.8/org returns the AS number and AS name of Google Inc.). In this study, we discuss interesting patterns in the AS graph topology – typically, suspicious peripheral ASNs that are siblings, i.e., they share common parents (upstream ASNs) in the AS graph. By clustering peripheral nodes in the AS graph by country, we found that certain peripheral sibling ASNs in a few countries have been delivering similar suspicious campaigns.

#### USE CASE 1: SUSPICIOUS SIBLING PERIPHERAL ASNs

During manual investigations of suspicious domains and IPs that we detected in our traffic, we observed several cases of sibling peripheral ASNs that are hosting similar malware payloads. In this section, we will describe one such use case.

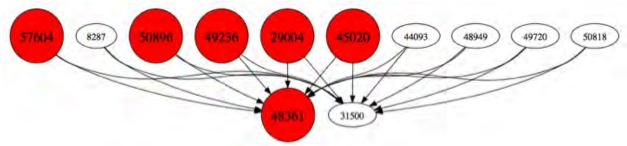


Figure 17. Malicious ASN subgraph.

In the Figure above, we show the snapshot of a suspicious ASN subgraph taken on January 8th, 2014, consisting of 10 sibling peripheral ASNs (57604, 8287, 50896, 49236, 29004, 45020, 44093, 48949, 49720, 50818) sharing 2 upstream ASNs (48361 and 31500). We color the ASNs that were hosting malicious payloads in red. The malicious payload is identified by some AVs as Trojan-Downloader.Win32.Ldmon.A [16][17] and described as a Trickler [18]. Notice that most of these peripheral ASNs are small scale with one single prefix as Table 5 shows:

ASN	No of prefixes	Prefixes
57604	1	91.233.89.0/24
8287	3	91.213.72.0/24 91.213.93.0/24 91.217.162.0/24
50896	5	195.78.108.0/23 91.198.127.0/24 91.200.164.0/22 91.201.124.0/22 91.216.3.0/24
49236	1	62.122.72.0/23
29004	1	195.39.252.0/23
45020	1	194.29.185.0/24
44093	1	193.243.166.0/24
48949	1	95.215.140.0/22
49720	1	194.242.2.0/23
50818	1	194.126.251.0/24

Table 8.	Sibling	peripheral	ASNs	prefixes.
Tuble 0.	Cibiling	peripricia	/ 10/ 10	prenkce.

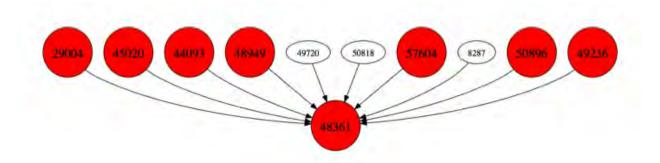


Figure 18. Malicious ASN subgraph after it evolved 6 weeks later.

In Figure 18, we show the same subgraph 6 weeks later, on February 21st. Notice the change in subgraph topology: more leaves started hosting the same suspicious payloads (via new resolving domains or directly on the IPs). Additionally, AS31500 detached itself from the leaves by ceasing to forward their prefix announcements.

We observed that a large pool of contiguous IPs in /23 or /24 prefixes of these ASNs were hosting the same aforementioned type of payload. In most cases, the payload URLs were live on the entire range of IPs before any domains were hosted on them. Furthermore, the IPs were set up with the same server infrastructure. For instance, we took a random sample of 160 live IPs in this subgraph.

In this sample, 50 IPs had a similar nmap fingerprint:

22/tcp open ssh OpenSSH 6.2\_hpn13v11 (FreeBSD 20130515; protocol 2.0) 8080/tcp open http-proxy 3Proxy http proxy Service Info: OS: FreeBSD

and 108 IPs shared the following fingerprint: 22/tcp open ssh OpenSSH 5.3 (protocol 1.99) 80/tcp open http?

In total, this subgraph featured 3100+ malware domains on 1020+ malware hosting IPs, and it is clear this IP infrastructure across multiple ASNs was set up in bulk and in advance to deliver the same rogue campaign [17].

#### USE CASE 2: Detecting sibling Autonomous systems by looking at BGP outages

In the previous section we described sibling autonomous systems are one ore more Autonomous systems that are under control by the same organization and possibly share the same infrastructure. One way to find these sibling Autonomous systems is to look at the upstream relations as typically all siblings share the same upstream provider(s). The problem with this approach is that it will not always work as expected. For example some of the larger service providers such as Level3, NTT, GTT, etc., have many customers located throughout the world so by looking only at the common upstream providers won't provide us with enough granular information to correctly determine siblings.

Since the sibling networks we are interested in are those that are under the control of one entity and often colocate in the same facilities and could even share hardware, we could at least search for risk sharing properties. The next section describes a new novel approach of detecting sibling ASNs with a high degree of certainty.

#### Using BGP outages to detect sibling Autonomous systems.

BGP, the routing protocol used on the Internet, uses primarily two types of message to advertise network reachability information: update messages to announce a new path for one or more prefixes, and withdrawal messages to inform BGP speakers that a certain prefix can no longer be reached.

When looking for BGP withdrawal messages, and the frequency of these withdrawals for a certain prefix, we can detect global outages for the prefix. For example, when a large number of BGP speakers see a BGP withdrawal message for 208.67.222.0/24 we can assume that the prefix is no longer reachable, which means there would be an outage and the hosts in this network would be unreachable. The next step is to look for new BGP update messages that provide a new path for 208.67.222.0/24, indicating the prefix is reachable again. With this data, we know exactly how long a prefix was unreachable.

For this research project, our hypothesis was that sibling autonomous systems are very closely related and often share the same servers, hardware, collocation facilities and Internet service providers. To test this hypothesis we look at the outage pattern for Autonomous System, and find Autonomous Systems that have the exact same outage pattern, i.e. the exact same outage start and stop time for one or more of prefixes in that AS.

To test this hypothesis we partnered with BGPmon.net, a BGP monitoring service. Using their BGP outage detection system and the historical outage data collected over the last few years, we compared outages for different Autonomous systems and tested our hypothesis.

This approach is unique as it provides more granular insight into the relationships between Autonomous systems as compared to looking at just peering relationships. This approach results in a set of Autonomous systems that share, with a high degree of certainty, shared risk–which means they are likely located in close proximity of each other. The same could in theory be achieved by active ping or traceroute measurements, however in practice it's impossible to scale this to every possible network (500,000 prefixes) with the same amount of time granularity. So by leveraging the routing control protocol for the Internet, we can scale this much more effectively and operate in stealth mode for both IPv4 and Ipv6.

#### Illustrative Example

Using the method described above we start searching for prefixes and their corresponding autonomous systems with similar outages. We looked at outages where the start and end time of the outage was the same as the outage for AS we provided as input. As a second heuristic, we only looked at Autonomous systems that had 3 or more similar outages.

Just as the example in the previous sections, we will focus on the potential siblings for the following Autonomous systems: 57604, 8287, 50896, 49236, 29004, 45020, 44093, 48949, 49720, and 50818. We looked at the outage data between June 1<sup>st</sup>, 2013 and June 1<sup>st</sup>, 2014.

In this example we will focus on AS57604 (PE Ivanova Yuliya Geraldovna), which as can be seen in Figure 18, receives transit exclusively from 48361 and has a number of sibling Autonomous Systems. We'll look at one of the siblings, AS29004 and compare the outages detected for both siblings as well as the upstream provider AS48361. The table below compares a subset of the outages for the three networks between June 1<sup>st</sup>, 2013 and October 1<sup>st</sup>, 2013. The outage table shows there are eighteen unique events where AS57604 became unreachable for at least 60 seconds. Its sibling AS29004 has the exact same outage pattern. The upstream network for both of these networks, AS48361, had only one outage on August 31<sup>st</sup> - this outage also affected both of the downstream networks.

Table 9. List of outages.							
ISP 48361	AS57604 91.233.89.0/24	AS29004 195.39.252.0/23					
no outage	down for 35 minutes 2013-07-12 18:53 - 2013-07-12 19:28	down for 36 minutes 2013-07-12 18:53 - 2013-07-12 19:29					
no outage	down for 497 minutes 2013-07-12 21:33 - 2013-07-13 05:50	down for 497 minutes 2013-07-12 21:33 - 2013-07-13 05:50					
no outage	down for 479 minutes 2013-07-22 21:57 - 2013-07-23 05:56	down for 479 minutes 2013-07-22 21:57 - 2013-07-23 05:56					
no outage	down for 33 minutes 2013-07-23 18:51 - 2013-07-23 19:24	down for 33 minutes 2013-07-23 18:51 - 2013-07-23 19:24					
no outage	down for 63 minutes 2013-07-29 04:54 - 2013-07-29 05:57	down for 63 minutes 2013-07-29 04:54 - 2013-07-29 05:57					
no outage	down for 155 minutes 2013-07-31 22:37 - 2013-08-01 01:12	down for 155 minutes 2013-07-31 22:37 - 2013-08-01 01:12					
no outage	down for 6 minutes 2013-08-01 03:00 - 2013-08-01 03:06	down for 6 minutes 2013-08-01 03:00 - 2013-08-01 03:06					
no outage	down for 7 minutes 2013-08-05 18:51 - 2013-08-05 18:58	own for 7 minutes 2013-08-05 18:51 - 2013-08-05 18:58					
no outage	down for 8 minutes 2013-08-09 21:01 - 2013-08-09 21:09	down for 8 minutes 2013-08-09 21:01 - 2013-08-09 21:09					
no outage	down for 13 minutes 2013-08-12 08:05 - 2013-08-12 08:18	down for 13 minutes 2013-08-12 08:05 - 2013-08-12 08:18					
no outage	down for 237 minutes 2013-08-15 10:15 - 2013-08-15 14:12	down for 237 minutes 2013-08-15 10:15 - 2013-08-15 14:12					
no outage	down for 520 minutes 2013-08-19 21:26 - 2013-08-20 06:06	down for 520 minutes 2013-08-19 21:26 - 2013-08-20 06:06					
down for 11 minutes 2013-08- 31 18:39 - 2013-08-31 18:50	down for 11 minutes 2013-08-31 18:39 - 2013-08-31 18:50	down for 11 minutes 2013-08-31 18:39 - 2013-08-31 18:50					
no outage	down for 11 minutes 2013-09-12 04:33 - 2013-09-12 04:44	down for 11 minutes 2013-09-12 04:33 - 2013-09-12 04:44					
no outage	down for 12 minutes 2013-09-12 10:33 - 2013-09-12 10:45	down for 12 minutes 2013-09-12 10:33 - 2013-09-12 10:45					
no outage	down for 86 minutes 2013-09-24 08:02 - 2013-09-24 09:28	down for 86 minutes 2013-09-24 08:02 - 2013-09-24 09:28					
no outage	down for 46 minutes 2013-09-26 12:36 - 2013-09-26 13:22	down for 46 minutes 2013-09-26 12:36 - 2013-09-26 13:22					
no outage	down for 46 minutes 2013-09-28 16:19 - 2013-09-28 17:05	down for 46 minutes 2013-09-28 16:19 - 2013-09-28 17:05					

The fact that there are so many overlapping outages between AS57604 and AS29004 is unique and further proves there is a close relationship between these two sibling autonomous systems listed earlier. The table below lists all overlapping outages between each of the sibling autonomous systems as well as the upstream provider AS48361.

	57604	8287	50896	49236	29004	45020	44093	48949	49720	50818	48361
57604	x	20	17	12	22	16	11	24	20	13	5
8287	20	x	41	15	17	17	15	18	18	15	5
50896	17	41	x	17	16	17	18	19	16	18	7
49236	12	15	17	x	8	15	13	8	12	17	3
29004	22	17	16	8	x	12	22	28	18	9	6
45020	16	17	17	15	12	x	12	12	12	15	4
44093	11	15	18	13	22	12	x	16	10	13	6
48949	24	18	19	8	28	12	16	x	20	9	8
49720	20	18	16	12	18	12	10	20	x	10	4
50818	13	15	18	17	9	15	13	9	10	x	4
48361	5	5	7	3	6	4	6	8	4	4	x

Table 10. Overlapping outages between sibling ASNs.

Looking at the results in the table above it is clear that there is a high degree of duplicate outages between all sibling Autonomous Systems and to some degree between the sibling Networks hosting the malware and the upstream AS48361.

When correlating the outage results with the earlier results in use case 1, we can see that there is indeed a strong relationship between all of the sibling Autonomous systems we found earlier. Not only do we now know they share a common upstream provider, we also know that there is a high degree of risk sharing between the networks. It is to be expected that when an outage affects the upstream ASN, one or more of the downstream networks will be affected as well, especially if the downstream provider is single-homed and relies solely on this upstream provider for network connectivity. However in our data there are many cases where there is no outage for the upstream provider, while there are sometimes hour-long outages for the downstream networks of which the timelines overlap exactly up to the minute.

The conclusions we can draw from this are that the set of autonomous systems we looked at most likely rely on the same infrastructure for connectivity. Normally an outage by a service provider may cause an outage for some customers, but typically only for those in a specific geographic location. The fact that there is so much correlation between the Autonomous systems we looked at is a strong indicator that they could be operated by the same organization, are in the same physical location, and could even share a joint routing infrastructure. So even though typically each Autonomous systems has its own infrastructure in terms of routing, switching and compute, our data indicates there are strong indicators that these autonomous systems could well be operated by the same organization or even run on the same hardware.

#### USE CASE 3: ROGUE ASN DE-PEERED OR GONE STEALTH

In this section, we discuss one case among many we observed of rogue peripheral ASNs that serve various malware content. In this example, it is AS48031, XSERVER-IP-NETWORK-AS PE Ivanov Vitaliy Sergeevich 86400 that had a single upstream provider AS15626. AS48031 has been hosting browser-based ransomware, porn sites, spam, and radical forums.



Figure 19. Browlock web page.

Browser-based ransomware or "browlock" is a rudimentary ransomware that consists of an HTML page that loads when the user visits the browlock domain. It locks the browser screen (through HTML or JavaScript code) and demands payment, supposedly for either possession of illegal material or usage of illegal software [19]. This is more of a scam than real ransomware (which corrupts or encrypts user's data), because the browlock alert can be neutralized by simply killing the browser task. Despite its simplicity, browlock has been around for a few years targeting several countries, and seems to be generating profit for the criminals. Browlock has been delivered by dedicated (domains specifically registered for malicious intent) as well as compromised domains.

Table 11. Prefixes announced by AS48031 in Fall 2013.

Prefixes
176.103.48.0/20
193.169.86.0/23 193.203.48.0/22
193.30.244.0/22
194.15.112.0/22
196.47.100.0/24
91.207.60.0/23
91.213.8.0/24
91.217.90.0/23
91.226.212.0/23
91.228.68.0/22
93.170.48.0/22
94.154.112.0/20

In Table 8., we show the prefixes announced by AS48031 in the fall of 2013. A few months later, in January 2014, AS48031 stopped advertising prefixes and disappeared from the global routing table as Figure 20 shows.

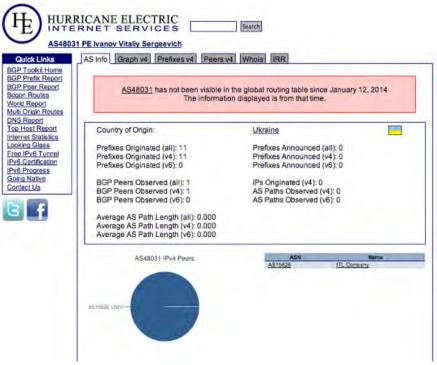


Figure 20. AS48031 disappears off the global BGP routing table.

However, those prefixes did not actually disappear, and AS48031's only parent in the AS graph, its upstream peer AS15626, took over announcing them as Figure 21 shows. The rogue IPs in those prefixes continued to host malware content.

The question remains whether AS15626 had been abused by its downstream client AS48031 to host malware, and if it acted responsibly by ceasing to announce those prefixes when it took notice of the malicious content on AS48031 prefixes, *or* if both AS48031 and AS15626 are complicit in hosting malware, and AS15626 is simply being evasive by hiding AS48031 from the global routing table and yet keeping connectivity to the rogue IPs by announcing their prefixes. There are several such suspicious cases occurring on the BGP routing space.

	fo Graph v4	Graph v6	Prefixes v4	Prefixes v6	Peers v4	Peers v6	Whois.	IRR
an an	Prefix			De	escription			_
t <u>5.3</u>	176.0/21	ITL	Company					
	4.188.0/24	VER	ATON PROJE	ECTS LTD				1
46.	28.64.0/21	ITL	Company					
82	18,16,0/21	ITL (	Company					
	207.60.0/23	PEI	PE Ivanov Vitaliy Sergeevich					
91.	13.8.0/24	Hos	Hosting Solutions Ltd.					
91	17.90.0/23	PEI	PE Ivanov Vitaliy Sergeevich					1
91.	26.212.0/23	PEI	PE Ivanov Vitaliy Sergeevich				1	
91.	91.228.68.0/22 Hosting Solutions Ltd.					1		
91	35.128.0/23	PEO	Oobrogivskiy N	Muroslav Petro	vich			
91	38,102.0/24	Pud	nkov Yuriy Voi	Iodimirovich P	E			
130	0.232.0/21	3nt s	solutions LLP					
146	185.235.0/24	VPS	& DEDICATE	D SERVERS	SOLUTIONS	5		
146	185.240.0/24	p00	for VPS & de	dicated server	s			1
176	103.48.0/20	PEI	vanov Vitaliy S	Sergeevich	-			
193	.30.244.0/22	Max	im Odinintsev					1
193	169.86.0/23	PEI	vanov Vitaliy S	Sergeevich				
193	203.48.0/22	PEI	vanov Vitaliy S	Sergeevich				
193	238.152.0/23	PF	Volodymyr Ly	akh"				
194	15.112.0/22	Hos	ing Solutions	Ltd.				
195	54.162.0/23	PEI	)obrogivskiy N	Muroslav Petro	wich			
217	.12.192.0/19	ITL	Company					

Figure 21. Former prefixes of AS48031 now announced by upstream AS15626.

#### **USE CASE 4: MALICIOUS SUB-ALLOCATED RANGES**

In this section, we summarize a study we conducted for 5 months between Oct 2013 and Feb 2014 that consisted of monitoring rogue sub-allocated ranges on OVH [20] IP space, where these ranges are reserved by recurring suspicious customers and used to serve Nuclear Exploit kit domains. In this type of infection, visitors are lead to the Exploit landing sites through malvertising campaigns, and then malware is dropped on victims' machines (e.g. zbot). Results of the study were published in [21].

For several months, OVH IP ranges had been abused. Notably, the IPs were exclusively used for hosting Nuclear Exploit subdomains, with no other sites sharing the IPs. These IPs were reserved in small ranges from OVH Canada and set up with identical services (nmap fingerprint). Consulting ARIN's referral whois database showed the reserved ranges and customer IDs. As an evasive measure, on Feb 7th, the bad actors moved to **besthosting.ua**, a Ukrainian hosting provider. RIPE's whois service, which covers European IP space, does not always give details on reserved ranges and customers, but the Ukrainian IPs in this case were still set up with identical services. Therefore, we flagged them as prone to serve the same Nuclear campaign. On Feb 14th, the actors moved to a Russian provider, *pinspb.ru*, with a similar bulk IP range setup. On Feb 22nd, they moved back to OVH, notably changing their MO: the IPs being used have been allocated and used in the past for other content. This could be an evasion technique or resource recycling.

However, although bad actors have migrated between hosting providers to host the Nuclear Exploit serving domains, they still kept the name server's infrastructure (authoritative for the Nuclear domains) on ranges reserved on OVH by the same customers, which still allows us to track them. Thanks to the great collaboration with the non-profit security research group MalwareMustDie, a large number of Nuclear Exploit domains active at the time have been taken down [22].

Subsequently, bad actors have been circulating between OVH and other hosting providers. Lately, compromised domains, especially GoDaddy domains, are being used to host Nuclear and Angler Exploit kit domains (as we will cover in Section 5).

#### **USE CASE 5: PREDICTING MALICIOUS DOMAINS IP INFRASTRUCTURE**

As part of the study described in the previous section, we have been monitoring IP ranges reserved on OVH Canada by the suspicious customer(s) who reserved the ranges hosting Nuclear EK domains. Table 3 shows the number of reserved ranges, the total number of IPs they represent and the number of IPs effectively used for malicious purposes during the months of December 2013, January, February and early March 2014. These IPs were used to host Nuclear Exploit kit domains, Nuclear domains' name servers, and browlock domains.

Reservation dates	No ranges	No IPs	No IPs used
Dec 1st to 31st 2013	28	136	86
Jan 1st to 31st 2014	11	80	33
Feb 1st to 28th 2014	4	28	26
Mar 1st to 20th 2014 Mar 7th Mar 10th	43 40 3	364 352 12	215 208 7

Table 12. IP ranges reserved by suspicious customers.

Looking at the prefixes to which these malicious reserved sub-ranges belong, we notice that all 86 ranges described in Table 9 are concentrated in 4 large OVH prefixes as Table 10 shows.

	Nb IPs	BGP prefix			
	388	198.50.128.0/17			
	128	192.95.0.0/18			
	80	198.27.64.0/18			
	12	142.4.192.0/19			

Table 13. BGP prefixes of the rogue reserved ranges.

We used two investigative techniques to track rogue IP ranges: the first one is to monitor sub-allocated ranges reserved by suspicious customers. The second technique is to monitor the IP's service fingerprints. Below, we review a few examples of the IP ranges used to host Nuclear Exploit domains [21]:

1) For the IPs hosted on besthosting.ua, the live IPs in the range 31.41.221.131 to 31.41.221.143 all have the same server setup (nmap fingerprint)

22/tcp open ssh OpenSSH 5.5p1 Debian 6+squeeze4 (protocol 2.0) 80/tcp open http nginx web server 0.7.67 111/tcp open rpcbind 2) For the IPs hosted on pinspb.ru, the IPs in the range 5.101.173.1 to 5.101.173.10 have the following fingerprint:
22/tcp open ssh OpenSSH 6.0p1 Debian 4 (protocol 2.0)
80/tcp open http nginx web server 1.2.1
111/tcp open rpcbind

3) For the IPs hosted on OVH, the IPs in the range 198.50.143.64 to 198.50.143.79 have the following fingerprint:
22/tcp open ssh OpenSSH 5.5p1 Debian 6+squeeze4 (protocol 2.0)
80/tcp open http nginx web server 0.7.67
445/tcp filtered microsoft-ds

The IPs used to host the name servers also had the same fingerprints [21]. Notice that initially the malware IPs in a given range used to become active in bulk and sequential order, but later as an evasion method, the bad actors started bringing them up at random, one by one or a few at a time, right when they are about to deliver the Exploit kit attack.

The combination of the two investigative techniques made it possible to predict the next attack IPs with practically no false positives. As hosting providers become more aggressive in suspending rogue customers' accounts and swifter in taking down malware IPs, and as bad actors choose hosting providers on IP space where RIRs' whois service does not always provide full information about reserved ranges and customers (e.g RIPE), the first technique might not always work. The second technique of fingerprint tracking, however, still provides accurate results when combined with other intelligence.

#### **USE CASE 6: DETECTING MALICIOUS SUBDOMAINS UNDER COMPROMISED DOMAINS**

In this section, we discuss the results of a 5-month study we conducted between February and June 2014 that followed the study of Section 3. For this project, we designed a system to preemptively detect malicious subdomains injected under compromised domains (particularly GoDaddy domains) and track their IP infrastructure. The phenomena of compromised GoDaddy domains serving malware has been around for at least 2 years [23]. The compromise can happen through at least two methods: hacking GoDaddy accounts or injecting malicious redirection scripts into vulnerable GoDaddy websites. When the compromise is successful, subdomains (third level domains) are injected under the GoDaddy domains (second level domains), and these subdomains resolve to malicious sites.

#### Most abused ASNs

By monitoring this threat from February to the present day, we observed that the subdomains resolve to IPs serving Exploit kit attacks (typically Nuclear [24][25] and Angler [26][27]), and also browser-based ransomware. We recorded several hundred IPs hosting these malicious subdomains over the period of the study.

We see that the top 5 abused ASNs are:

- 16276 OVH SAS
- 24961 myLoc managed IT AG
- 15003 Nobis Technology Group, LLC
- 41853 LLC NTCOM
- 20473 Choopa, LLC

AS16276, which is OVH, hosted 18% of the total malicious IPs. In this specific case, as the abuse of OVH has been exposed through February 2014 (particularly for hosting Nuclear Exploit domains [21]), bad actors have changed their MO: they switched temporarily to other hosting providers, and started using recycled IPs (not reserved exclusively for Exploit domains). Additionally, OVH took action by suspending rogue accounts. However, by monitoring the compromised domains' campaigns, we observed that OVH was still being abused by bad actors to host malicious content. These were the general changes in bad actors' MO that we observed:

- From a domain perspective, for a while, bad actors had been abusing various ccTLDs (e.g. .pw, .in.net, .ru, etc.) facilitated by rogue or victim registrars and resellers. Then, they supplemented that approach with using compromised domains, particularly GoDaddy domains under which they inject subdomains to host Exploit kit landing urls and browlock (Notice that using compromised domains for attacks goes further back in the past for other different campaigns).
- From an IP perspective, bad actors used to bring the attack hosting IPs online in contiguous chunks, then they started bringing them up in randomized sets or one IP at a time.
- The other notable fact is that bad actors used to abuse OVH Canada (attached to ARIN) where rogue customers were reserving re-assigned small ranges (/27, /28, /29, etc.). By consulting the ARIN Rwhois database, it was possible to correlate the rogue customers with the IP ranges they reserve and therefore predict and block the IP infrastructures they set up for Exploit kit attacks. As the adversaries changed MO, this method became less effective in tracking them.
- The shift became clear when they started to more frequently use ranges on OVH's European IP space (which is attached to RIPE) as well as other European providers. Typically, we saw small gaming hosting providers being abused among other platforms.

Additionally, although the standard geolocation of OVH European IP space maps to France (FR), the attack IP ranges were reserved from OVH's server pools in various European countries (France, Belgium, Italy, UK, Ireland, Spain, Portugal, Germany, Netherlands, Finland, Czech Republic, and Russia). This clearly shows that the adversaries are diversifying their hosting assets, which provides them redundancy and evasive capabilities. Notice also that RIPE has stricter data protection laws so it would be more difficult to obtain information about customers, and that could explain the shift in hosting infrastructures by the bad actors.

More generally, we list a few of the small-scale hosting providers involved in hosting the attack subdomains. These hosting providers could either be abused, complicit with the bad actors, or simply lax about the maliciousness of the content they host. Notice the rogue providers among these will often switch prefixes by dropping dirty ones and reserving new ones from the backbone providers they are attached to.

<u>http://king-servers.com/en/</u> This hoster has been observed to host Exploit kit domains (Angler, Styx), porn, dating sites, pharma sites [28][29]. It was also described by a comment on Web Of Trust as "Offers bulletproof hosting for Russian-Ukrainian criminals (malware distributors, etc.)" [30].

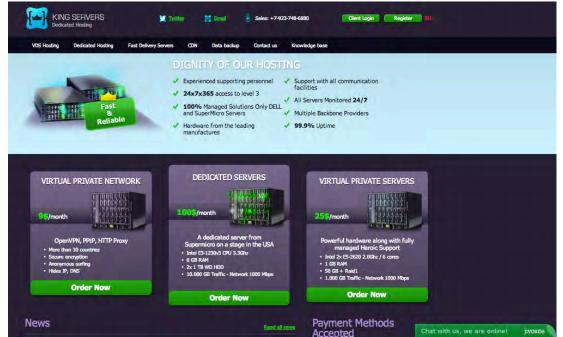


Figure 22. King-servers main website.

- http://evrohoster.ru/en/ hosted browlock through redirections from porn sites [31].
- http://www.xlhost.com/ hosted Angler EK domains [32]
- https://www.ubiquityhosting.com/ hosted browlock.
- <u>http://www.qhoster.bg/</u> hosted Nuclear EK domains.

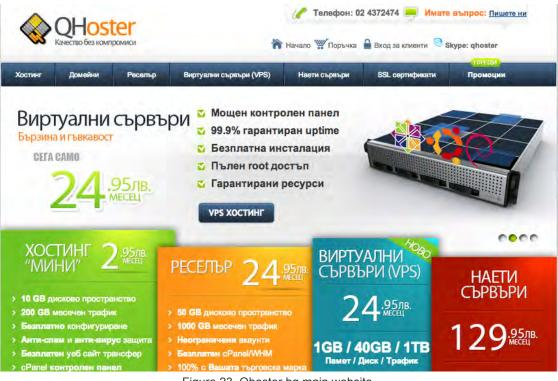


Figure 23. Qhoster.bg main website.

- http://www.codero.com/
- http://www.electrickitten.com/web-hosting/



http://hostink.ru/

#### **String Analysis of Domain Names**

During this study, we recorded 19,000+ malicious subdomains injected under 4200+ compromised GoDaddy 2LDs. By analyzing the strings used for the subdomains, we recorded 12,000+ different labels. We show the list of top 5 labels used; police, alertpolice, css, windowsmoviemaker, solidfileslzsr. police and alertpolice were the most common labels for hostnames serving browlock. The remaining labels were used for hostnames serving mainly Exploit kit attacks. In the Figure below, we show the frequency of number of occurrences for all used labels.

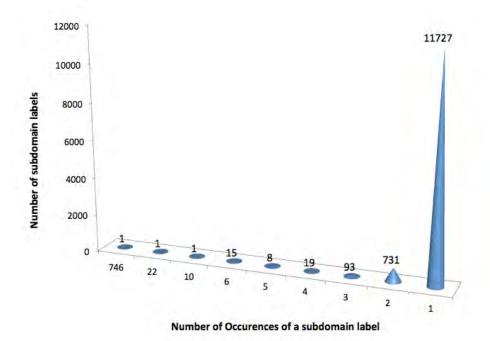


Figure 25. Frequency of number of occurrences of subdomains labels.

One label occurred 746 times (police), 1 label occurred 22 times (alertpolice), 1 label occurred 10 times (css), 15 labels occurred 6 times (windowsmoviemaker, solidfilesIzsr are among them), and 11,727 distinct labels occurred a single time.

#### Part 3: 3D Visualization Engine

When it comes to graph visualization, there are multiple approaches to the problem however the main purpose of the engine is to analyze the *topology* of our knowledge base, therefore we need to orientate toward visualization techniques that will let the data drive the layout and not the opposite. For that very special kind of visuals, the state-of-the art generally revolves around *force-directed layouts* [33].

The general concept is fairly simple : A force system is created using the entities of the dataset. The system is then simulated inside a physics engine for a certain number of iterations and the result is an multi-dimensional arrangement (usually 2D or 3D) completely defined by the shape of the relational structure therefore highlighting hidden clusters or topological patterns that may have gone completely invisible before then.

The Fruchterman and Reingold algorithm

Discovered in 1991, the Fruchterman and Reingold layout is one of the classic force-directed layouts. The main idea is to treat vertices in the graph as "atomic particles or celestial bodies, extering attractive and repulsive forces from one another".

The force system operates as described in the diagram below :

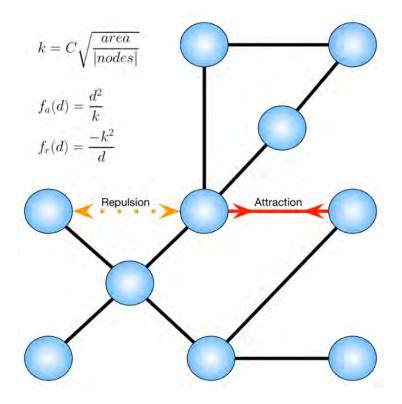


Figure 26. Force-directed system.

Without entering into too many technical details about the math supporting the model, the principle is elementary : Connected nodes attract each other and non-connected nodes repulse each other.

The attractive force fa(d) and the repulsive force fr(d) both depend on the distance between the nodes and a constant k controlling the density of the layout.

The algorithm also adds a notion of *temperature* which controls the displacement of the vertices. The higher the temperature, the faster the movement.

The physics represent a system inspired by electrical or celestial forces associated with a general technique called *"simulated annealing"* [34] where increasing/decreasing the temperature affects the particles thermodynamics vibration, helping them to progressively reach an equilibrium state where all the node forces become even. That state usually looks like a visually pleasing molecule-shaped layout where relational clusters will aggregate in the same areas.

This is only one of many variations of the force-directed layouts. Many other versions can be found on various papers. They will be integrated and documented in this white paper as they are implemented in the data visualization engine.

#### Dealing with large graphs

Being able to visualize a graph with a dozen of nodes and edges is absolutely not enough for modern day requirements. Most modern databases include millions or billions of entries. All 3D engines and particle systems have their physical limitations and force-directed layout algorithms usually increase in complexity as the size of the graph grows. Knowing those factors, how do we work around these issues ?

#### a. Entity grouping

One way to decrease the amount of information to process is the look at it from a higher level. Instead of dealing with entities, we can create nodes representing groups. The possibilities are endless depending on the subject we want to visualize. For instance : If we wanted to visualize the whole known universe with its planets and stars, it would make sense to structure our representation by a *fractal approach* where we would look first at galaxies then stars, planets,

continents, countries, cities (etc.) to reduce the size of the point cloud. We could then interactively decide to add more details on the fly as we move closer from a certain city. This would give access to the whole information without having to deal with all of it at once.

#### b. Sampling

Another interesting way to limit the size of a dataset without completely losing the fine details is to use sampling methods. We would take a certain certain percentage or a random sample of the complete dataset. The random subset could be built using a uniform or normal distribution (or any other user-defined distribution) and then more easily processed. Using the same previous universe analogy, for example we would randomly remove half of the galaxies, half of the planets/stars, half of the cities (etc.) and process the result. The data scientist has to adjust his hypotheses or assumptions based on the way the data was pruned.

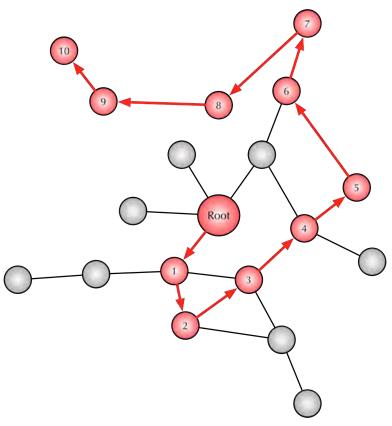


Figure 27. Random walk example.

When dealing with graphs, an easy way to take random sample of a large graph is to use a "*Random Walk*" approach [35]. One would select random entry points in the graph and trace a random path in the graph starting from those points.

There are many ways to tweak such an exploration technique. It highly depends on the user modifications and the biases involved in the selection of the random candidates but in general a random walk helps understanding the general structure of a very large graph.

#### c. Parallelization

When every other pruning technique has been used, the last answer is *parallelization*. We can effectively add more computing power to a system by distributing the calculation. This can happen remotely using "*Grid Computing*" technologies or locally using the performance of multiple threads / cores / processes [36]. However, the processing algorithm needs to be rewritten to work in a parallel fashion, which is unfortunately not always completely possible.

Using the most recent graphic cards we can take advantage of efficient GPUs and distribute the calculation on their always-increasing number of cores and threads. GPUs have become insanely good at working with geometrical data (such as vectors, colors, matrices, textures or any kind of computation involving a combination of these).

Learning how to leverage GPUs (Or any parallel platform) with technologies such as OpenGL, GLSL and OpenCL (among many others) is definitely one key to unlock our theoretical barrier.

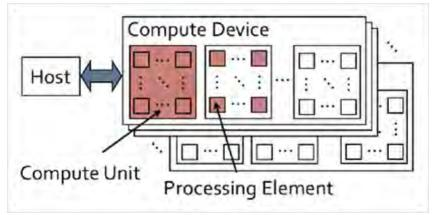


Figure 28. OpenCL architecture.

With OpenCL for example, a task can be fully or even partially distributed over several compute units. The efficiency of the whole system has then to be maximized by optimizing the different parts of the algorithm (Memory access, Instructions, Concurrency...).

#### CONCLUSION

In this paper, we covered a two-pronged strategy to catch malware at the DNS and IP level. First, we discussed methods to track fast flux botnets and presented a study on the zbot fast flux proxy network. Second, we proposed new methods to explore malicious IP space that enrich current reputation techniques. Known techniques assign maliciousness scores to IPs, prefixes, and ASNs based on counting volume of hosted content. In this work, we proposed to consider the topology of the AS graph, look at a granularity smaller than the BGP prefix and look at overlapping outages. In the first case, we showed cases of rogue sibling peripheral ASNs that are delivering common suspicious payloads. In the second case, we studied sub-allocated IP ranges and shed light on the MO of bad actors to abuse these allocations from providers and avoid detection. Our system provides actionable intelligence and helps preemptively detect, quarantine, and monitor or block specific rogue IP space. Finally, we presented our novel 3D visualization engine that adequately displays the use cases and offers a graph navigation and investigation tool. We demonstrated the process which transforms raw data into stunning 3D visuals. The engine features different techniques used to build and render large graph datasets: Force Directed algorithms accelerated on the GPU using OpenCL, 3D rendering and navigation using OpenGL ES, and GLSL Shaders.

#### REFERENCES

[1] Distributed Malware Proxy Networks, B. Porter, N. Summerlin, BotConf 2013

[2] http://labs.opendns.com/2013/12/18/operation-kelihos-presented-botconf-2013/

[3] https://zeustracker.abuse.ch/

[4] http://www.malware-traffic-analysis.net/

[5] B. Stone-Gross, C. Kruegel, K. Almeroth, A. Moser, E. Kirda, "Finding rogue networks", Annual Comp. Security Applications Conference, ACSAC '09.

[6] F. Roveta, L. Di Mario, F. Maggi, G. Caviglia, S. Zanero, P. Ciuccarelli, "BURN: Baring Unknown Rogue Networks", 8th Intl. Symposium on Visualization for Cyber Security, VizSec '11.

[7] T. Yu, R. Lippmann, J. Riordan, S. Boyer, "Ember: a global perspective on extreme malicious behavior", 7th Intl. Symposium on Visualization for Cyber Security, VizSec '10.

[8] C. Wagner, J. Francois, R. State, A. Dulaunoy, T. Engel, G. Massen, "ASMATRA: Ranking ASs Providing Transit Service to Malware Hosters", IEEE International Symposium on Integrated Network Management (IM 2013), 2013.

[9] A. Broido, K. Claffy, "Analysis of RouteViews BGP data: policy atoms", Network Resource Data Management Workshop, May 2001.

[10] <u>http://archive.routeviews.org/bgpdata/</u>

[11] http://www.cidr-report.org/as2.0

[12] http://bgp.he.net

[13] <u>http://en.wikipedia.org/wiki/Vertex\_(graph\_theory)</u>

[14] <u>http://www.team-cymru.org/Services/ip-to-asn.html</u>

[15] http://dev.maxmind.com/geoip/legacy/geolite/

[16] https://www.virustotal.com/en/ip-address/5.254.120.124/information/

[17] http://pastebin.com/X83gkPY4

[18] http://telussecuritylabs.com/threats/show/TSL20130715-08

[19] http://www.f-secure.com/v-descs/trojan\_html\_browlock.shtml

[20] http://www.ovh.com/

[21] D. Mahjoub, "When IPs go Nuclear", http://labs.opendns.com/2014/02/14/when-ips-go-nuclear/

[22] http://blog.malwaremustdie.org/2014/02/tango-down-of-nuclear-packs-174.html

[23] http://nakedsecurity.sophos.com/2012/11/23/hacked-go-daddy-ransomware/

[24] http://www.malware-traffic-analysis.net/2014/05/08/index.html

[25] http://www.malware-traffic-analysis.net/2014/05/13/index.html

[26] http://www.malware-traffic-analysis.net/2014/05/25/index.html

[27] http://www.malware-traffic-analysis.net/2014/06/03/index.html

[28] http://urlguery.net/report.php?id=1397035856786

[29] https://www.virustotal.com/en/ip-address/184.105.139.31/information/

[30] https://www.mywot.com/en/scorecard/king-servers.com/comment-15984778#comment-15984778

[31] https://www.virustotal.com/en/ip-address/62.75.195.244/information/

[32] http://urlquery.net/report.php?id=1399060473120

[33] http://cs.brown.edu/~rt/gdhandbook/chapters/force-directed.pdf

[34] http://en.wikipedia.org/wiki/Simulated\_annealing

[35] http://en.wikipedia.org/wiki/Random\_walk

[36] http://en.wikipedia.org/wiki/Grid\_computing